At EDUCBA, it is a matter of pride to us to make job oriented hands on courses available to anyone, any time and anywhere.

Learn at a time and place, and pace that is of your choice.


Plan your study to suit your convenience and schedule.



Design Course

All in One Bundle

Email Contact: info@educba.com



Course Overview

In this Course you get to learn the core Design areas such as –

This Design Course is a combination of different design courses from genres of designing. This training will give the learners a way to create their own professional presentations and projects.

It includes training on Photo Editing,
Game development, 2D 3D Animation,
Architectural Designs, Graphic Design
Courses, Video-based courses and
highlights practical courses on
designing skills.

Design Skills

We learn the following skills:

Design all in one bundle course is aimed for learners interested in creating Games, Architectural Drawings and designs, Graphic Designs and edit digital videos & create their own soundtracks.

Unity, game development, ZBrush, 3DS
Max, AutoCAD, Photoshop,
Illustrator, Lightroom, Dreamweaver,
After Effects, Autodesk Combustion,
Natron, Boris Fx, Nuke & other software

Course Features



Course Duration - 2000 + Hours



Number of Courses



Verifiable Certificates



Lifetime Access



About Design

Designs are visual representations used to depict the concepts used in different artworks. It branches out into many different genres, from product design, interaction, to designing cars, video games, software interfaces, offices and home interiors, architectural drawings and what not.

Designs are meant to be the problemsolvers and is used primarily to fulfil a need. Designs connects people with technology and it makes technology usable for people.

Design Course

This is a Bundle Course that includes complete in-depth Design Courses combined into one Complete Course.

This Bundle perfectly meets the requisite of the industry and gives you a better chance of being hired as a Design Professional.





various skills.

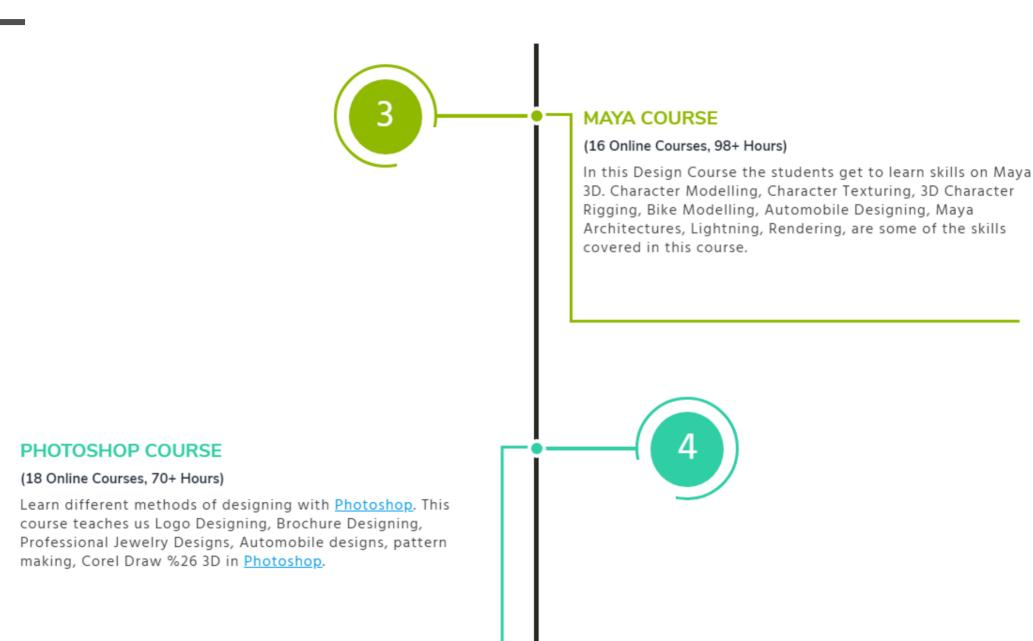
UNITY COURSE

(26 Online Courses, 115+ Hours)

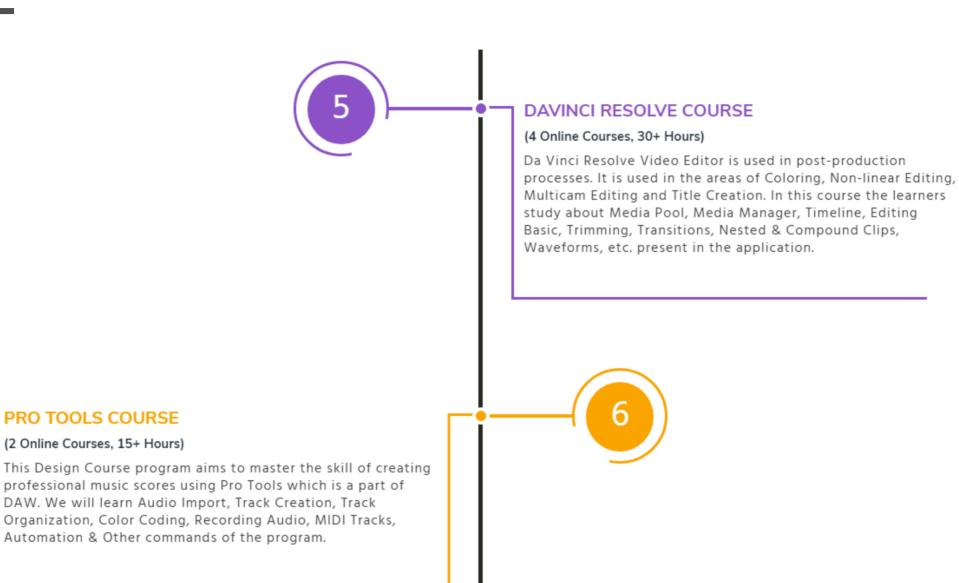
Create and design <u>amazing 2D %26 3D games</u> with Unity 5 version. The students are exposed to various skills like game development. Practical examples on various games like Gem Collector, Breakout, Flappy Chopper, Breakout Game, Maze Games. In addition, the learners study about the Unity GUI, Game physics, Rendering, and others.

2

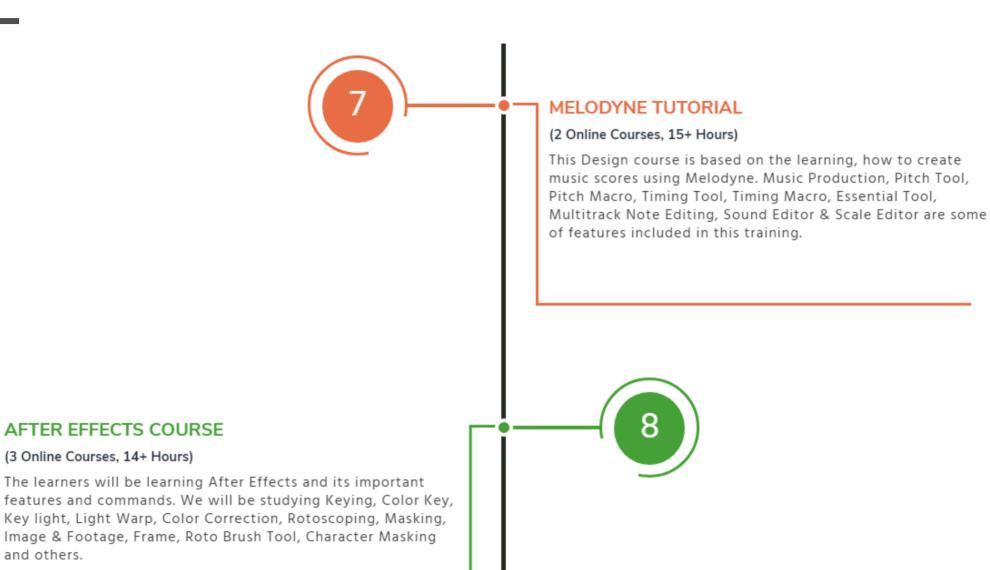
Sequencer, Blueprints, Pinball Game, Landscapes and many

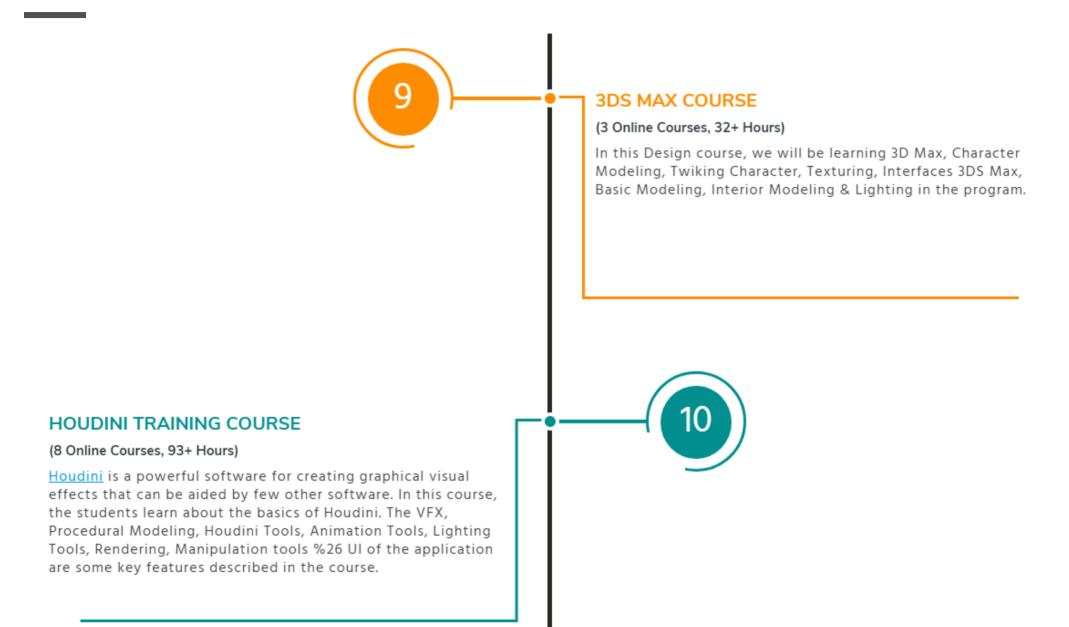


PRO TOOLS COURSE (2 Online Courses, 15+ Hours)



and others.





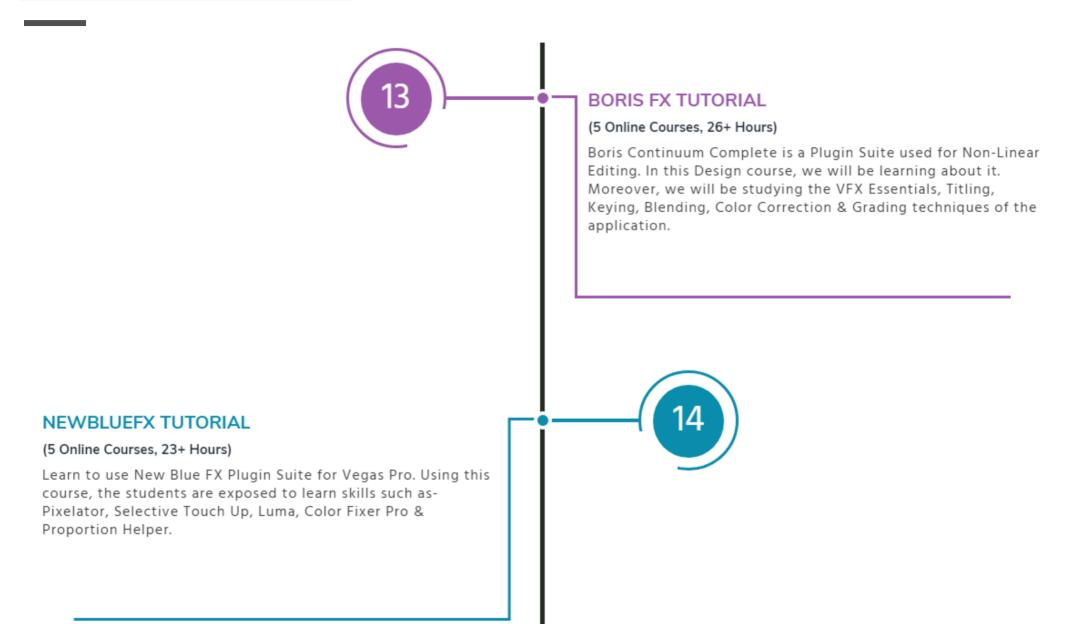


This Design course teaches us the basics of Video Editing using Lightworks. It includes modules on Video Importing, Trimming, fade in & fade out, Laying Effects, Multicam Editing, Vignette, Masked Blending, Text & Chroma Key.

BLACKMAGIC FUSION TUTORIAL

(10 Online Courses, 28+ Hours)

Using this Design course, the learners can learn the fundamentals of node-based compositing using Fusion. The chapters included in this training are Blackmagic Fusion, Rotoscoping, Polygon Masks, Rotoscoping with Trackers, Color Correction, Tracking, 3D Compositing & General Particles in Fusion.





Using this Design course, the learners get to learn about Drum Beat, Nested Sequence, Audio Gain, Video Effects, Keyframe, Interpolation of Keyframe, Ease Out, Rotation, Anchor Point, Anti Flicker and many other effects of the program.

AUTOCAD TRAINING COURSE

(3 Online Courses, 12+ Hours)

This design course teaches us the fundamentals of <u>AutoCAD</u>. It helps us to learn different techniques used in the program. Trim, Stretch, Offset, Mirror, Curves, Object Snap, Array-Rectangular, Dimensioning are some of commands taught in this course.



REALFLOW TUTORIAL

(6 Online Courses, 40+ Hours)

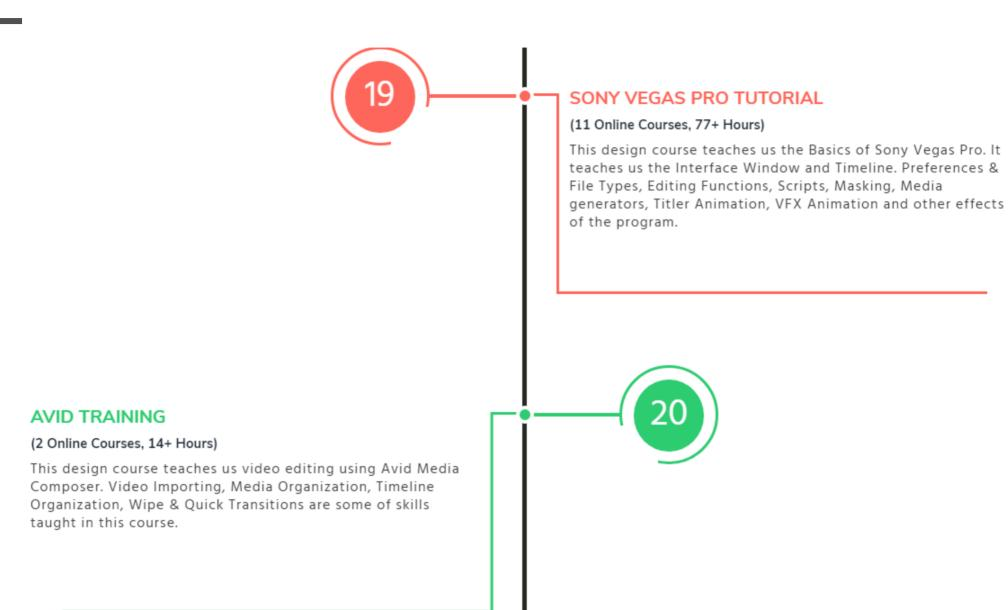
Learn to use Real Flow software and its usage in creating VFX. VFX Workflow, Match Moving, Nuke, Proxy Creation, Matchmation, Maya, Simulation, Rendering, Compositing & Multi Joint Workflows are some of features included in this training.

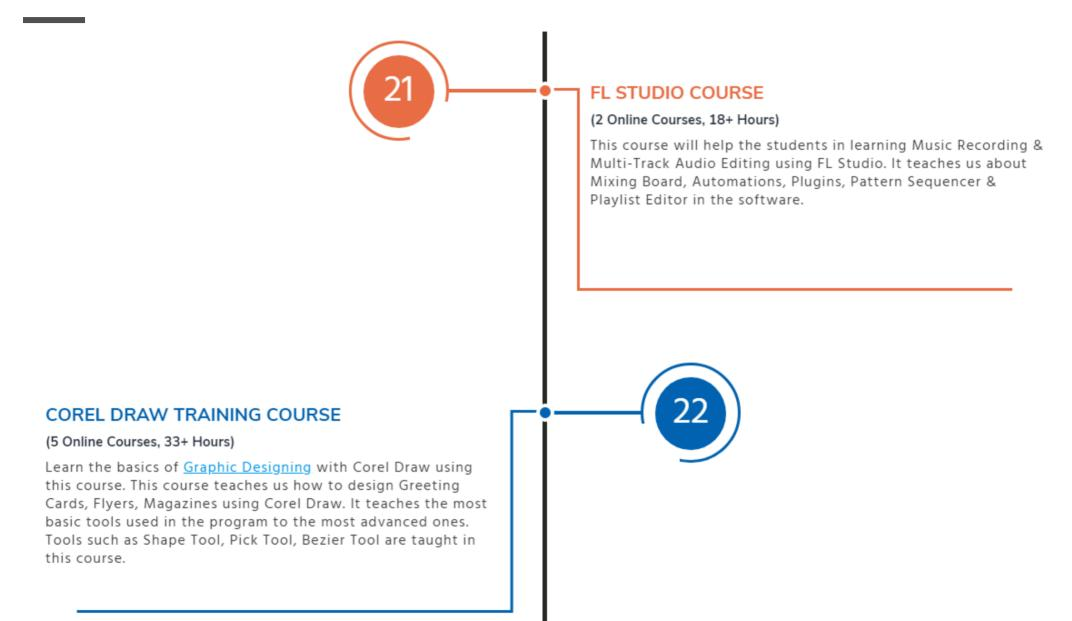
PIXELAN VFX TUTORIAL

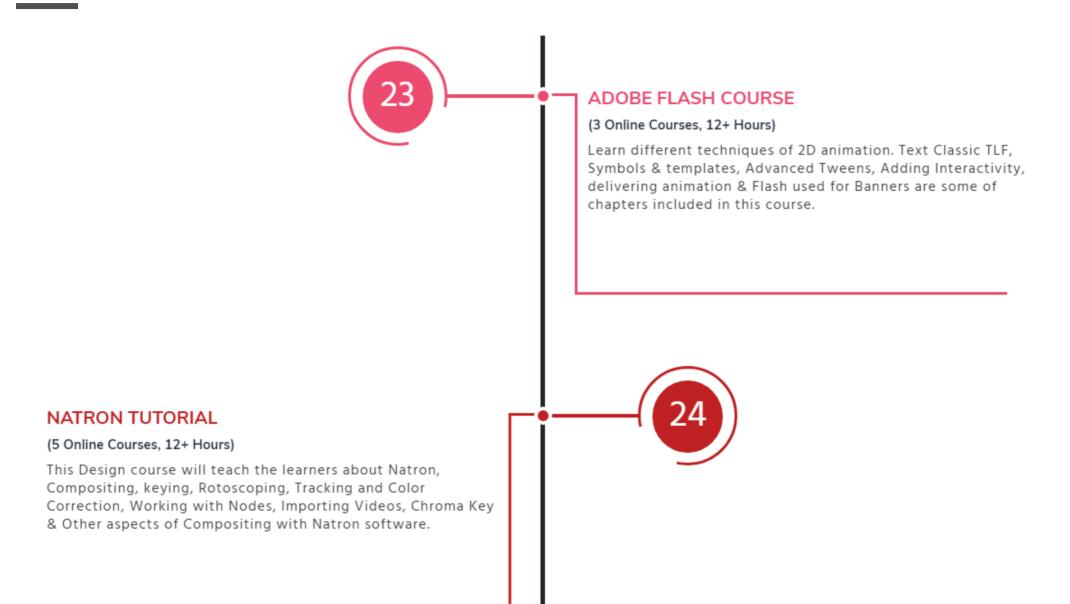
(7 Online Courses, 32+ Hours)

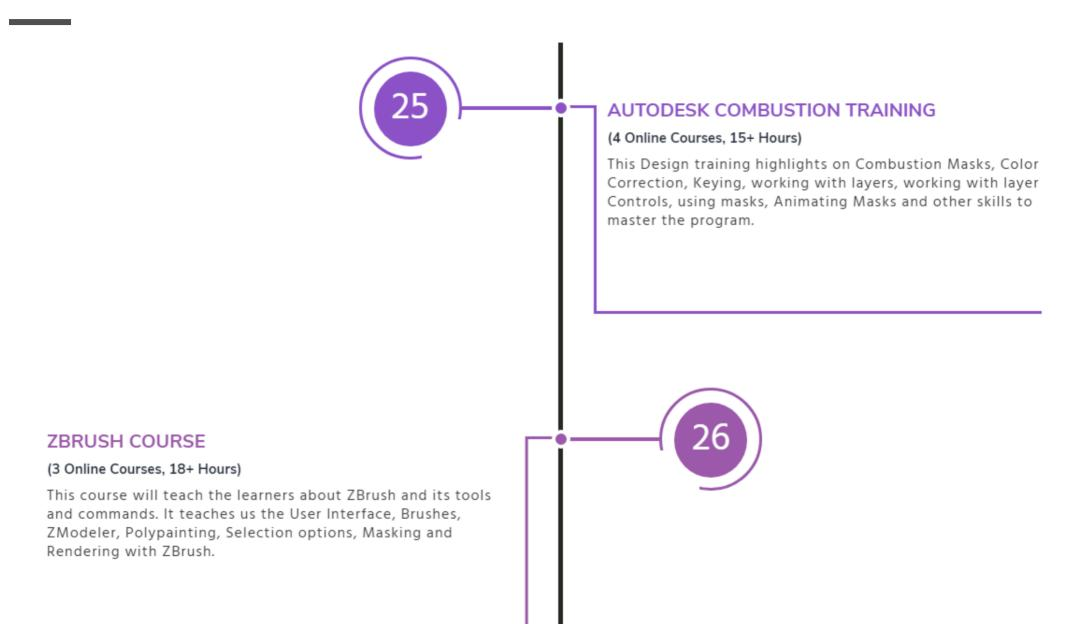
Through this Design course, the students will learn how to use Pixelan 3D Six Pack Plugin Suite for creating advanced 3D Transitions between 2 video layers. The skills taught in this course are Pixelan Creative Ease, Dissolve Master, Pixelan Tools for Video styling and Color Grading.

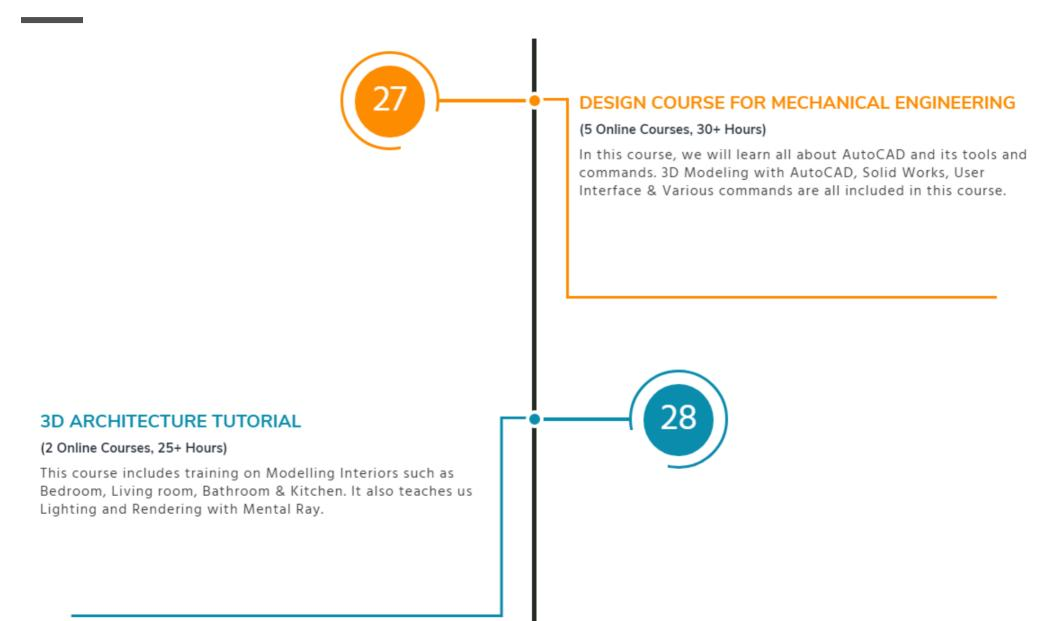
18

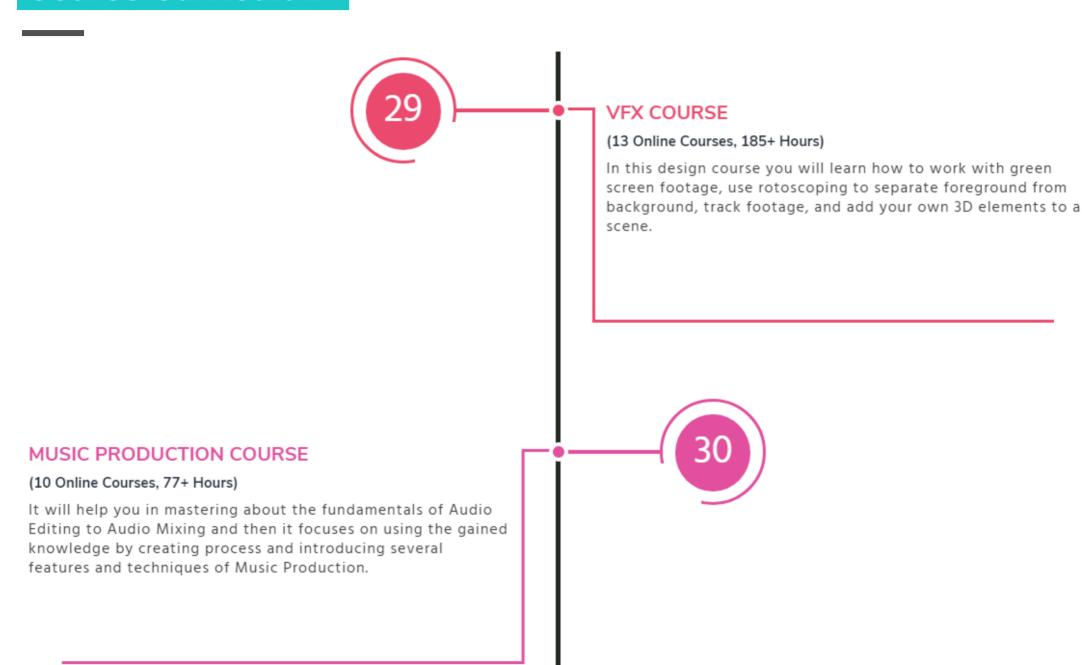
















Can I access this Design course from anywhere?

Yes, you can definitely access this course from anywhere & everywhere. Once you are registered for this Online Training Bundle, you will get your own login credentials which you can use to access the video materials and other contents from anywhere.

Will this training help me to grow my Career?

It is a career aimed training, aimed to teach different methods of designing and development and it will help you to create your own games, videos and projects. If you take up this design course you will not only grasp the programs but also obtain command over the various techniques and process of development & designing with various software.

I am a fresher in the field of Developing games. Will this Design course benefit me?

No Issues. This design course is aimed for a general audience. Whether the learner is a beginner or a professional anyone can take up this training. But still, since you are a beginner you need to first gain some basic knowledge of the same and then only, you will be able to succeed using this training



Customer Reviews





This design course covered all the basics.

It was wonderful! I've been doing

Photoshop for a while and I managed to
get up to speed to know all the tools
needed to start something. The examples
itself spoke for themselves. I will
definitely check out the advanced ones!

Mark David D. Generato

99



This course goes through everything from audio basics to how to use every feature of Audition. There is a lot of information in this course, but it does a good job of demonstrating every feature of the software and how to use them. I did not need all of the features, but they are all in this course to learn and use.

Shawn Hensley

56



I liked their trainings, worth taking it. I took course on Understanding WordPress

Administration as a refresher more-so rather than an catch all admin guide. The course gives a reasonably detailed overview of the UI and options for a user new to basic administration of WordPress. Overall it is a useful refresher on the basic administration of an existing WordPress site.

Karol Moran



Design Course

For Queries please contact:

Email:info@educba.com

